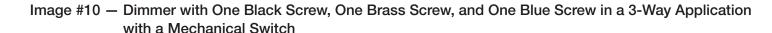
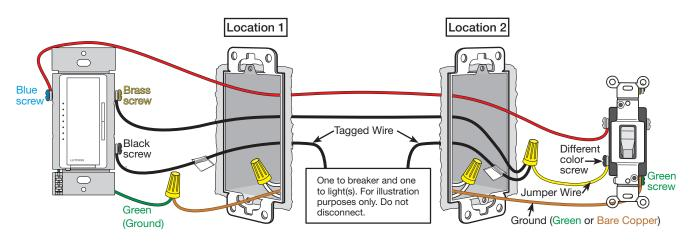
368-4493h



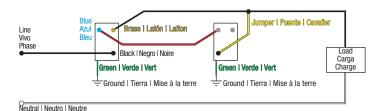


Continued on next page...

Not sure this is the correct wiring for your Lutron product? For more information, refer to the Lutron DIY Wiring Tool or visit the Lutron Support Center.

LUTRON

Image #10 — Dimmer with One Black Screw, One Brass Screw, and One Blue Screw in a 3-Way Application with a Mechanical Switch (continued)



Not sure this is the correct wiring for your Lutron product?

For more information, refer to the Lutron DIY Wiring Tool or visit the Lutron Support Center.