Suggested energy code solutions for commercial buildings

The compliant solutions listed below are suggested based on total installed cost, simplicity of design, and basic functional needs for the space. These solutions represent one of multiple compliant options to meet lighting and receptacle control requirements. ASHRAE 90.1 2016 can also be used as a compliance option in meeting IECC 2018 requirements. Applications in this guide will illustrate these solutions and/or alternate solutions for advanced functionality.

	anced functionality.	Atrium	Classroom, Lecture Hall, Training Room	Conference, Break Room	Corridor ²	Guestroom ³	Lobby	Open Office (>300 sq. ft.)	Parking Garage⁴	Private Office (<300 sq. ft)	Restroom	Stairwell ²	Storage Room	Facade/ Landscape	Parking Lot/ Other Exterior⁵
S S	witch		Ø	Ø		Ø				\$	Ø		Ø		
	immer or cene control	\$			\$		Ø	\$				\$			
Ti	imeclock	\$							Ø					\$	\$
SE	ccupancy ensor		\$	\$	\$	\$	\$	\$	\\$	\$	Ø	\$	Ø		
Automatic ON/OFF Control	Full ON				\$		Ø				Ø	\$		*	*
	Partial ON	Ø						*	\$					\$	\$
	Manual ON		Ø	Ø		Ø				-			Ø		
	Full OFF ⁹	Ø	Ø	Ø				*	Ø	*	Ø		Ø	Ø	
	Partial OFF							Ø 6	\$			\$ 7		\$	\$
	aylight responsive ontrol	Ø	Ø	\$	\$		\$	ऴ °	\$	ऴ *	Ø	\$	\$	\$	\$
R Other	eceptacle control														
D	emand response														

1 All retrofits altering more than 10% of the luminaires, or retrofits that increase the installed lighting power 5 Astronomical timeclock shall ensure all lights are off during daylight hours. Lights should be scheduled to Partial OFF must comply with all new construction requirements.

2 To comply with some life safety code requirements for egress illumination, automatic full OFF is not suggested. For non-egress areas, the occupancy sensor should turn the lights to full OFF and a switching control may be used.

- 3 Automatic shutoff is required for all installed luminaires and switched receptacles.
- 4 Timeclock ensures the lights are on when typically occupied. Occupancy sensor controls lights when typically unoccupied.
- during night hours. See section C405.2.6.3 for scheduling times.

6 Control zones are limited to 600 sq. ft. or less. Once a zone is vacant for 20 minutes, the occupancy sensor automatically reduces lighting in the zone by 80% of full light output or turns lighting OFF in the vacant zone.

7 Not a code requirement. Lutron recommends this solution for spaces designated as a path of egress.

8 These spaces require continuous daylight dimming to OFF.

9 Sensor(s) automatically turns lighting OFF in the entire space within 20 minutes of vacancy in the whole space.

Diagram key:

 \bigcirc = New construction

En En Re 24







🔯 = New construction and retrofit¹

Go to lutron.com/energycodes for complete details						
Energy Code Lookup Tool lutron.com/energycodes						
Energy Code Application Guides lutron.com/appguides						
Rebate Lookup Tool lutron.com/rebates						
24/7 Energy Code Hotline 1THINKCODE0 (1.844.652.6330)						
Energy Codes Emailenergycodes@lutron.com						

IECC 2018: Application Summary

Code requirement summary

	Mir	nimum control type	Description	Code provision			
ontrol ¹	Switch		Lighting shall be capable of turning ON and OFF. There shall be at least one manual device for control of the lighting within a space. See code for spaces that allow remote location of control.				
Manual Control ¹	Dimmer or scene control		Lighting shall be capable of being reduced by at least 50% of maximum lighting power. There shall be at least one manual control device for light reduction within a space. See code for spaces that allow remote location of control. Automatic daylight control may be used instead of manual control.				
Automatic ON/OFF Control ¹	Timeclock		 Interior: Scheduled control, based on time-of-day, turns lighting ON or OFF based on typical occupancy. Occupancy sensors also comply as an alternate to using a timeclock. Exterior: Scheduled control, based on time-of-day and sunrise/sunset (requires astronomical timeclock), turns lighting ON or OFF based on typical occupancy and daylight. 				
	Occupancy sensor		Automatic control turns lighting ON upon occupancy or OFF after a vacancy of 20 minutes or less.				
	Settings	Full ON	When initiated by a timeclock or occupancy sensor, lighting is automatically turned ON to maximum lighting power.				
		Partial ON	When initiated by a timeclock or occupancy sensor, lighting is automatically turned ON to 50% or less of maximum lighting power.				
		Manual ON	Lighting is turned ON manually by an occupant.				
		Full OFF	When initiated by a timeclock or occupancy sensor, lighting is automatically turned OFF.				
		Partial OFF	When initiated by a timeclock or occupancy sensor, lighting is automatically reduced by at least 50% of maximum lighting power (30% for parking garages). Automatic full OFF also complies.				
Other ¹	Daylight responsive control		 Interior: A sensor which adjusts lighting in response to available daylight is required for sidelight and skylight zones. Some spaces, including offices and classrooms require dimming. See the "Daylight Zone Requirements" diagrams for more information. Exterior: A photosensor can be used as an alternate to the dawn/dusk peration of an astronomical timeclock. 				
	Receptacle control		Receptacle control is not required by this energy code.				
	Demand response		Demand response is not required by this energy code.				

For areas being used as a path of egress or fixtures being used for emergency, verify compliance with your local authority having jurisdiction. Acceptance (functional) testing is required for all new construction applications to ensure that control hardware and software are calibrated, programmed and functioning properly (Code provision C408.3).

Enhanced Digital Lighting Controls is one compliance path of the Additional Efficiency Package requirement (Section C406).

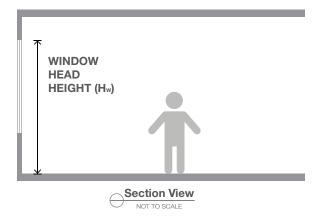
1 Luminaire level lighting controls (LLLC) can be can be used as an alternate compliance path. See Section C405.2 for more information.



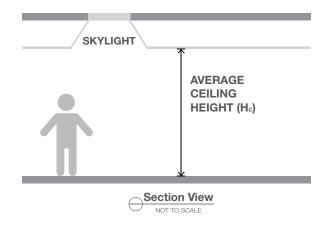
Daylight Zone Requirements:

Sidelighted daylight zones must be controlled separately from toplighted zones. North, South, East, and West zones must also be controlled separately.

Sidelighting (Window)



Toplighting (Skylight)

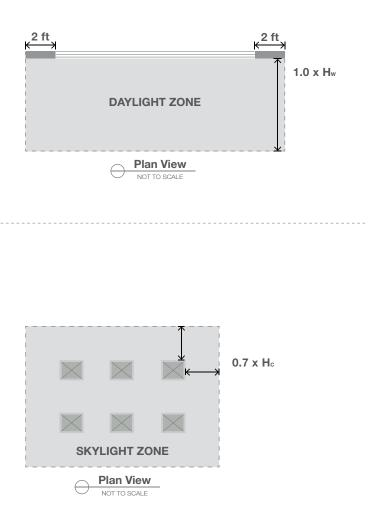


This document summarizes the lighting and receptacle control requirements for commercial buildings. It is for information purposes only. It is not meant to replace your state's or local jurisdiction's official energy code. Please refer to your local building energy code or authority having jurisdiction for your precise requirements. Only the authority having jurisdiction can guarantee code compliance.



Daylight Exceptions:

Daylight control is not required when the total lighting power of a daylight zone is 150W or less, or when the total glazing area is 24 sq. ft. or less. Other exceptions exist, based on space type, window area, neighboring obstructions, and glass transmittance.



The Lutron logo and Lutron are trademarks of Lutron Electronics Co., Inc., registered in the U.S. and other countries.