

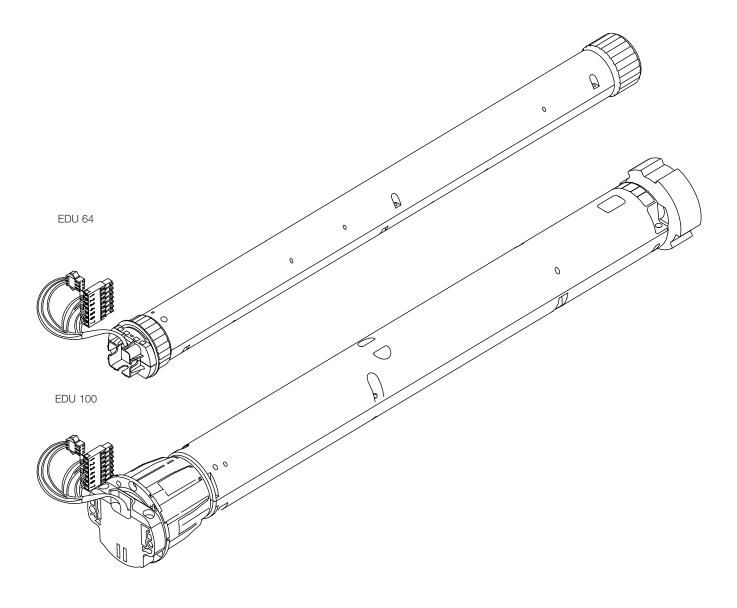
1 roller shade electrical components

\$LUTRON

Notes	

electrical electronic drive unit

- Ultra-quiet operation: will not exceed 44dBA measured 3 feet from the EDU.
- Smooth, silent starts and stops.
- Integrates with Lutron lighting control systems and other a/v equipment.
- Integrates with most outside systems such as home security or time clocks, without the use of external group controls or relay systems.
- · Provides ten year power failure memory.
- Monitors shade position at all times.
- 24 VAC low-voltage power allows Sivoia QED to be installed by low-voltage contractors.
- Shades smoothly move in unison and stop in exact alignment within ±1/8" accuracy.
- Optional infrared system provides easy, convenient control from anywhere in the room.



electrical keypad faceplate styles

Architectural



- available in insert and non-insert models
- sharp outside corners and beveled outside edges
- available in matte plastic colors and metal finishes
- product dimensions

W: 2.75"

H: 4.56"

D: 1.13"

Designer



- · available in insert models only
- · standard "decorator" opening
- outside corners of wallplate are rounded
- available in gloss and satin finishes
- · product dimensions

W: 2.94"

H: 4.69"

D: 1.13"

For a full presentation of colors, finishes, and keypad styles, please visit www.lutron.com or order the colors of Lutron brochure, P/N 367-949.

\$LUTRON

electrical keypad button layouts

All keypads control either a singe EDU or a group of EDU's operating together. They require a wallbox for single or multi-gang installation.



SVQ-2W- Full open, full close



SVQ-3W-Full open, full close, one preset



SVQ-2WRL-Full open, full close, raise and lower



SVQ-3WRL-Full open, full close, one preset, and raise and lower

electrical keypad button layouts



SVQ-4WRL-IR-Full open, full close, two presets, infrared reception, and raise

and lower



SVQ-5WRL-Full open, three presets, full close, and raise and lower

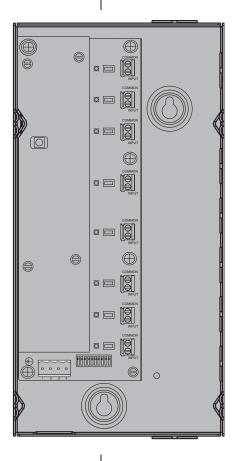


SVQ-2WD-Full open and full close for two separate groups



SVQ-3WD-Full open, full close, and one preset for two separate groups

electrical | contact closure input board



SVQ-CCI-8

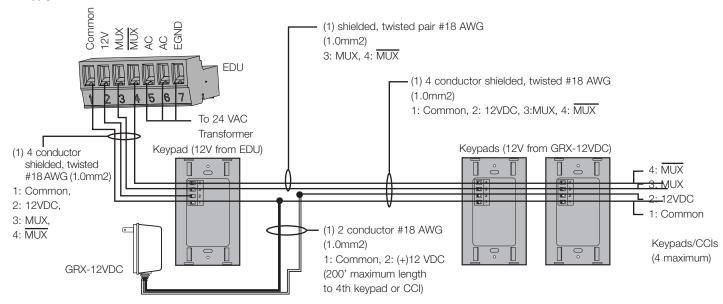
- Receives eight contact closure inputs and sets presets, programs EDUs, etc.
- Utilizes low-voltage, dry contact closure inputs to interface with non-Lutron A/V equipment.
- LEDs provide feedback and receives IR commands.
- Receives power and communication on 4-wire QED communication bus.
- · Ships in enclosure, ready for mounting.
- Dimensions for enclosure
 W: 5.25" (5.75" with cover)
 H: 10.25" (10.75" with cover)
 D: 2.00"
- Terminal Blocks Accomodate 14-22 AWG wire.
- Can be configured to operate 1, 2, or 4 groups.

electrical external keypad power supply

GRX-12VDC

The number of keypads and CCIs in a Sivoia QED system is not to exceed the number of EDUs unless an external keypad power supply is used.

The GRX-12VDC can be used to power up to four additional keypads or CCIs beyond the number of EDUs in the system. For more, please see the app note on www.lutron.com.



electrical hand-held infrared remotes

Sivoia QED remotes can control one EDU or a group of EDUs acting together. They ship with AAA alkaline batteries. Use only one infrared receiver per room.



SVQ-OCIT-WH

Full open, full close and fine-tune raise and lower



SVQ-3PIT-WH

Full open, three presets, full close and fine-tune raise and lower



SVQ-4GD-OCIT-WH

Control individual EDUs or up to four groups of EDUs. Ideal for dual-mounted applications. (see page 2.6)



SVQ-4S2G-IT-WH

Control both Sivoia QED EDUs and Lutron lighting control systems. Ideal for home theater or conference room applications.

electrical transformer panel



SVQ-10-PNL

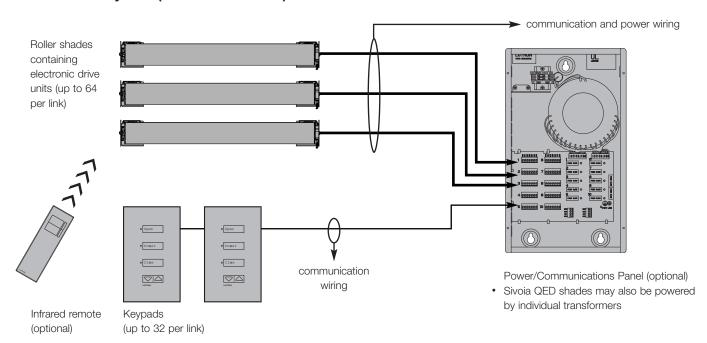
Simplify the wiring and organize installations that require multiple transformers. The power panel consists of a 10-output transformer, 10 fuses and a wire landing board.

Each panel has 10-7 pin connectors for EDUs, each connector is supplied with power for an individual EDU. The panel contains a bus that connects the four communication link wires from each EDU together. It is recommended to home run both EDU and keypad wiring to the power panel.

Note: Maximum feed breaker size of 30 Amps. Each terminal block will accept one 10-18 AWG wire. Power panels must be grounded for safe operation and installed by a licensed electrician adhering to all local and national codes.

Please see the chart on page 3.12 for specific gauges and limitations.

Typical components for a Sivoia QED roller shade system (not shown to scale)



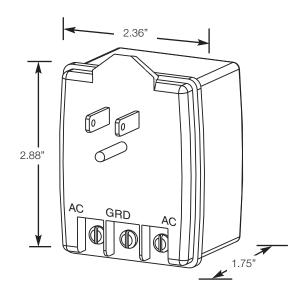
Note: CCI (Contact Closure Input) panels are available to connect to outside systems such as BMS (Building Management Systems) or touchscreen systems. See page 1.6

\$LUTRON

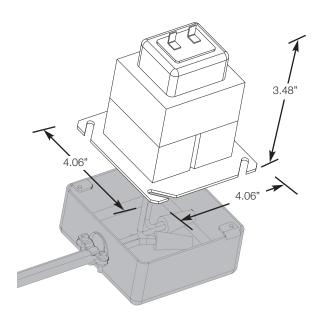
electrical individual transformers

Determining which transformer to use depends upon the size of the shade the EDU needs to operate. For up to 50 square feet of fabric, the 50VA transformer is sufficient. For Sivoia QED treatments up to 225 square feet, either of the 100VA transformers can be used.

Note: There is no paralleling of transformer wiring. One transformer may only power one EDU. All transformers must be earth-grounded.

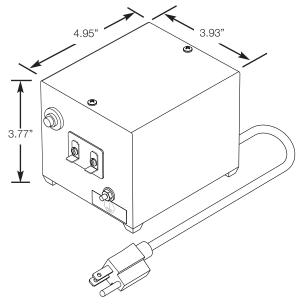


SV-50SF-PI 50VA plug-in transformer for up to 50 square feet of fabric.



SV-100SF-JBOX

100VA junction-box mount transformer for up to 225 square feet of fabric.

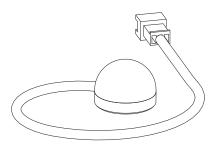


SV-100SF-PI

100VA plug-in transformer for up to 225 square feet of fabric.

TRANSFORMER CAPACITY		
TYPE TRANSFORMERS PER 20A CIRCUIT	CURRENT PER TRANSFORMER	
SV-50SF-PI 44	.45A	36
SV-100SF-PI 23	.85A	17
SV-100SF-JB0X 23	.85A	17
SVQ-10-PNL* 2 PANELS	8A/PANEL	1 PANEL
*Ten EDUs per transformer panel, each EDU must be wired to a dedicated transformer		

electrical optional infrared receivers



SV-IR Infrared remote eye, available in white and royal plum

Any Sivoia QED drive has built-in infrared capability simply plug in a remote infrared receiver. It is a small 1.0" wide dome connected to the EDU by a thin 22.0" cable. Extensions of tenfoot lengths are available if the layout requires the receiver eye to be located further from the EDU. Unobtrusive mounting clips and adhesive tape are also provided.

electrical integration accessories



HomeWorks® Whole-Home Lighting Control System HWI-Q96 SOLos™ integrator

- This low-voltage component provides two-way communication between HomeWorks and Sivoia QED systems
- Can be placed in any HomeWorks HWI-LV-17, HWI-LV-24, or HWI-LV-32 enclosures and is compatible with 4 series and 8 series HomeWorks processors
- Operate all EDUs, groups of EDUs, or single EDUs from HomeWorks Keypads or RS-232 port on HWI processor.
- For wiring information, see page 4.2



RadioRA_® Whole-Home Lighting Control System RA-SVC

- Receives signal from RadioRA control system and operates all EDUs on the communication link.
- Must be installed within 30 feet of signal repeater.
- For wiring information, see page 4.11

electrical integration accessories



GRAFIK 3000/4000 Lighting Control Systems SG-SVC

- Provides two-way communication between Sivoia QED and GRAFIK 3000 or GRAFIK 4000 lighting control system.
- Allow one zone on the Grafik Eye main unit for each SG-SVC.
- Does not occupy a GRX main unit address or accessory control address.
- Operates all Sivoia QED EDUs on the communication link.
- Available in decorator and architectural insert styles.
- For wiring information, see page 4.4



GRAFIK 5000/6000/7000 Lighting Control Systems SO-SVC

- Provides two-way communication between Sivoia QED and GRAFIK 5000, 6000 or 7000 lighting control system.
- · Occupies one address on wallstation link.
- Operates all QED EDUs on the communication link.
- · Available in decorator and architectural insert styles.
- For wiring information, see page 4.9